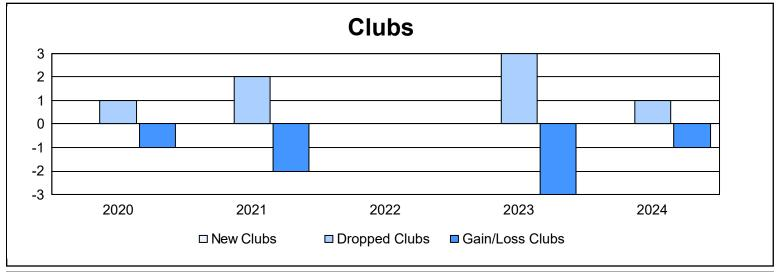
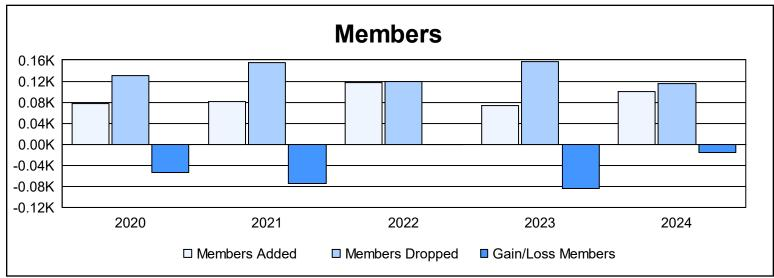
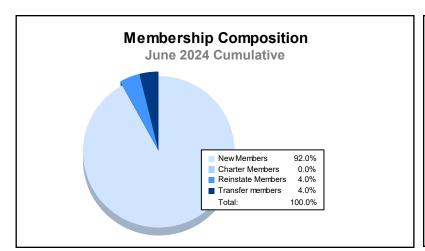
District 25 G

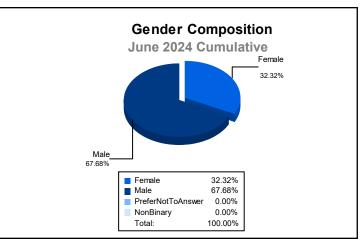
As of June 2024 Cumulative

Year	New Clubs	Dropped Clubs	Gain/ Loss Clubs	New Members	Charter Members	Reinstate Members	Transfer Members	Total Member Added	Total Members Dropped	Gain/ Loss Members
2019-2020	0	1	-1	74	0	1	3	78	131	-53
2020-2021	0	2	-2	62	0	6	13	81	155	-74
2021-2022	0	0	0	109	0	7	2	118	119	-1
2022-2023	0	3	-3	66	0	4	3	73	157	-84
2023-2024	0	1	-1	92	0	4	4	100	116	-16
Average	0	1	-1	81	0	4	5	90	136	-46









MBR0065 Page 2 of 2 8/14/2024 5:23:02PM